



Collective Impact and the Virginia Children's Services Act

Elizabeth Gaines, Senior Fellow, Forum for Youth investment April 27, 2016





The Forum for Youth Investment is a nonprofit, nonpartisan "action tank" dedicated to helping communities and the nation make sure all young people are Ready by 21 – ready for college, work and life.

Working in partnership with government, business, education and nonprofits, we provide a framework, coaching and tools for leaders who care about youth and care about change.



Outline of the next hour:

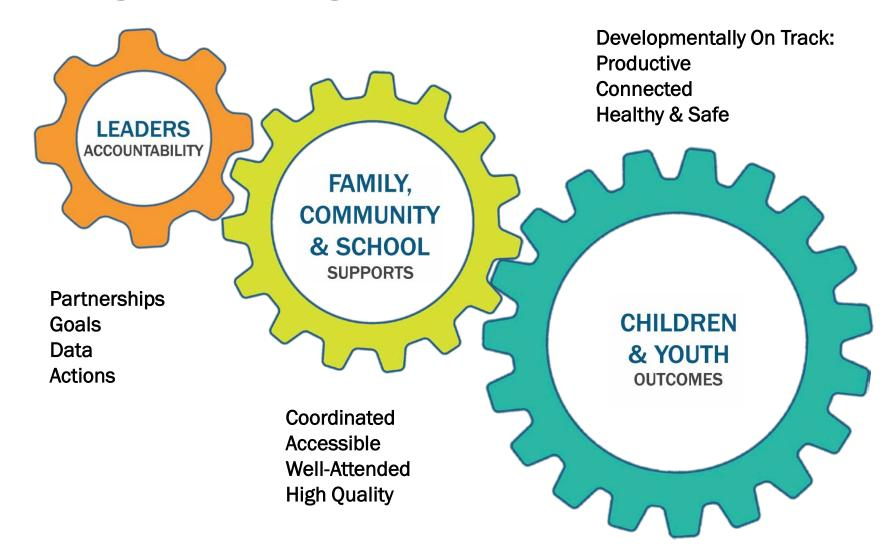
- Outcomes and how to get there
- Family, school and community supports and how to weave them together
- Leadership and how to harness it
- Discussion on what role each of you play
- Policy levers to pull
- Resources for your work



Ready by 21 focuses on the small gear

challenging leaders to think differently & act differently...

Moving the small gear makes a BIG difference





The Ready by 21 Theory of Change



© 2011, Forum for Youth Investment

CHILD AND YOUTH OUTCOMES



The Readiness Target



Child and youth well being trends in the U.S.

Economic well being:

National Kids Count 2013 data

- Teens not in school and not working
 - 32 states got worse
- Children living in high poverty areas
 - 40 states got worse
- Young Adults 18-24 poverty rate
 - 18 states got worse

Education:

- Youth not graduating on time
 - 19 states got worse or stayed the same

Health:

- Low birth weight babies
 - 25 states got worse
- Young Adult Male Obesity Rate
 - 28 states got worse
- Teen births
 - 23 states got worse

Virginia at a Glance

- Children in low income working families increasing
- Children in poverty going up
- Kindergarten readiness scores stagnant
- 4th grade chronic absence is going up
- 19% of children experienced 2 or more adverse experiences
- A slight increase in children who have one or more emotional, behavioral or developmental condition

Dashboard of Outcomes by Ages

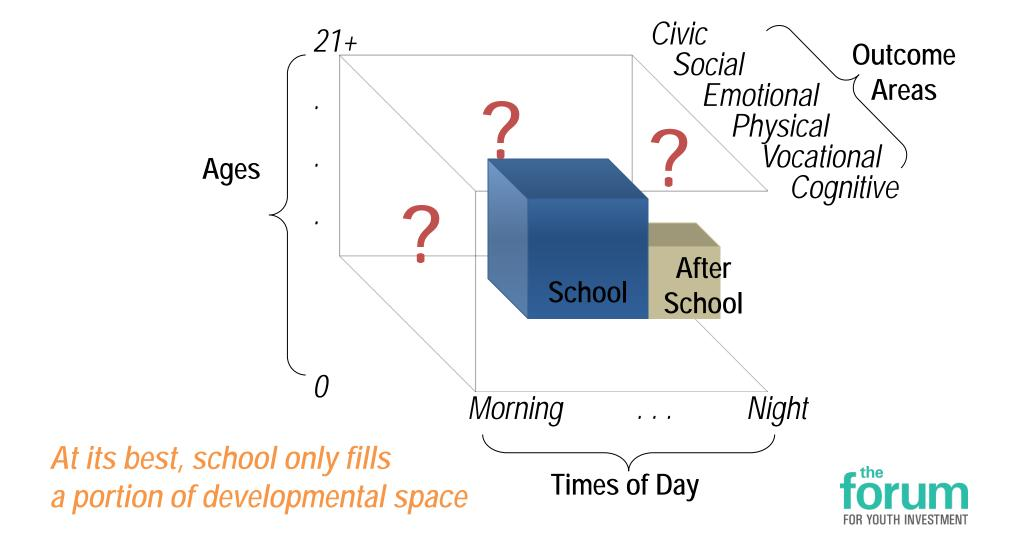
	Pre-K 0–5	School-Age 6–10	Middle School 11–14	High School 15–18	Young Adults 19–21+	
LEARNING	Children Are Ready for School	Children/Youth Succeed in School	Children/Youth Succeed in School	Children/Youth Succeed in School	Young Adults are Ready for College or Work	
WORKING	Children Have Parents Who Are Securely Employed	Children Have Parents Who Are Securely Employed	Youth Learn About Careers	Youth Gain Experience in a Career Setting	Young Adults are Ready for College or Work	
THRIVING	Infants and Young Children Are Healthy and Safe	Children Develop and Maintain Good Health Practices	Youth/Young Adults Make Healthy Choices	Youth/Young Adults Make Healthy Choices	Youth/Young Adults Make Healthy Choices	
CONNECTING	Children Have Nurturing, Stable Relationships with Parents	Children Have Positive Relationships with Peers and Adults Children Help with Family Tasks	Youth Have Relationships with Peers and Adults	Youth Have Relationships with Peers and Adults	Young Adults Are Prepared for Parenthood and Community	
LEADING	Families Engage With Their Communities	Children Practice Group Membership	Youth/Young Adults Contribute to Their Community	Youth/Young Adults Contribute to Their Community	Youth/Young Adults Contribute to Their Community	

Trends over t	ends over the past 5 years for King County Children, Youth and Family Indicators					Legend	Red = wrong direction Yellow = flat line Green = right direction	
	Pre-K 0-5	School-Age 6–10	Middle School 11–14	High School 15–18	Young Adults 19–24			Families
Academically Successful		3 rd grade reading (KC)	8 th gr reading (KC)	On-time graduation (by program and ethnicity) (KC)				
		3 rd grade math (KC)	8th gr math (KC)					
Vocationally Successful				Teens not in school or working (KC)				Unemployment rate (Annual, KC population-wide)
Healthy	Uninsured children (KC)							
	Low birth weight babies (KC) Prenatal Care (KC)	Application for free and reduced lunch (K-12) (KC)			Young adults with			
				Teen birth rate among females (15-17) (KC) & by ethnicity (KC)	no health insurance (KC)		ı	Tobacco use among adults (KC)
	riellatal Care (KC)			10 th gr obesity rate (KC)				
	Accepted Referrals to CPS (KC)							
Safe		Homeless students (K-12) (school district)						
			% 8 th gr don't feel safe at school (KC)	%10 th gr don't feel safe at school (KC)				
			% of 8 th gr availability of handguns (KC)	% of 10 th gr availability of handguns (KC)				
Socially Engaged			% 8 th gr bullied in the	%10 th gr bullied in the past month (KC)				
			last month (KC)	Dropout rate (KC) (by sub group)				
Civically Engaged								

Alexandria Child and Youth Master Plan Dashboard		Early Childhood	Middle Childhood	Youth	Young Adult
	Academically and vocationally successful				
	Kindergarten Readiness	87%			
	3rd Grade Reading Proficiency*		76%		
	Student Attendance for Middle Grades**		94-98%		
	Algebra I Proficiency*		63%		
	High School Dropout Rate*			12%	
	Mean SAT Score for Low-Income Students			1242	
	Unemployment			21%	11%
	Enrolled in any institution of higher education within 16 months of earning a high school diploma				60%
	Culturally competent and connected				
	Cultural Competence		53%	53%	
	Emotionally secure, hopeful and resilient				
	Made a plan about how they would attempt suicide*		12%	10%	
	Caring Adult		47%	45%	
	Planning and Decision-Making		36%	37%	
	Physically safe and healthy				
	Low/Very Low Birth Weight	8.5%			
	Rate of Teen Pregnancies Per 1,000 Girls Ages 1-19			3	3
	Founded Child Abuse		1.8%		
	Engaged in 5+ Days of Exercise Lasting 60 Min. or More		53%	33%	
	Socially and civically engaged and empowered				
	Service to Others		47%	45%	
	Number of Group A Juvenile Crime (Serious Crimes)		229		
	Afterschool Program Participation (comparison to region)		84%		

FAMILY, SCHOOL AND COMMUNITY SUPPORTS

Thinking Outside of the Box




Who is Responsible for the Rest?

- Families
- Youth/Peer Groups
- Schools and Training Organizations
- Higher Education
- Youth-Serving Organizations
- CBOs (Non-Profit Service Providers and Associations)
- Businesses (Jobs, Internships and Apprenticeships)
- Faith-Based Organizations
- Libraries, Parks, and Recreation Departments
- Community-Based Health and Social Service Agencies
- Policymakers




Children's Services in Los Angeles County

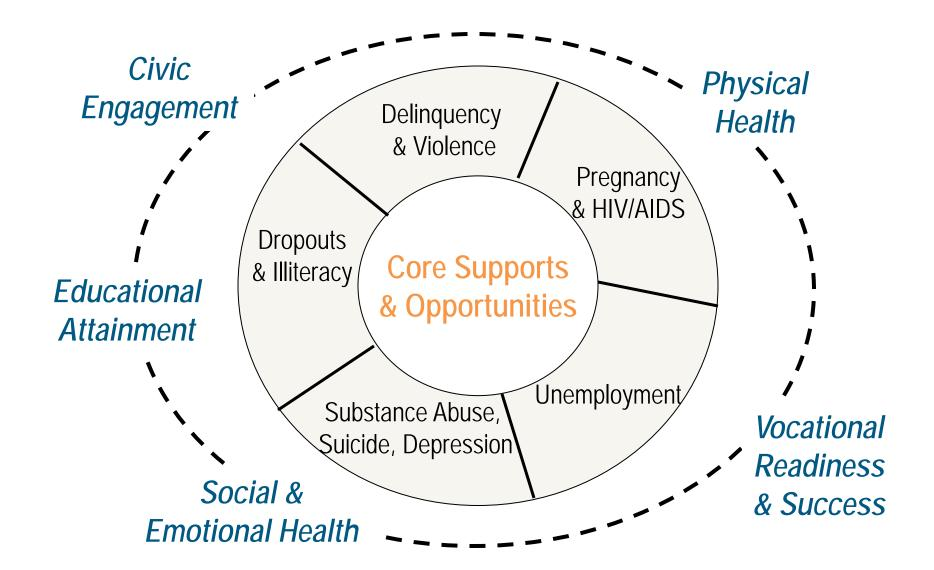
A fragmented set of supports:



Would you hire him?



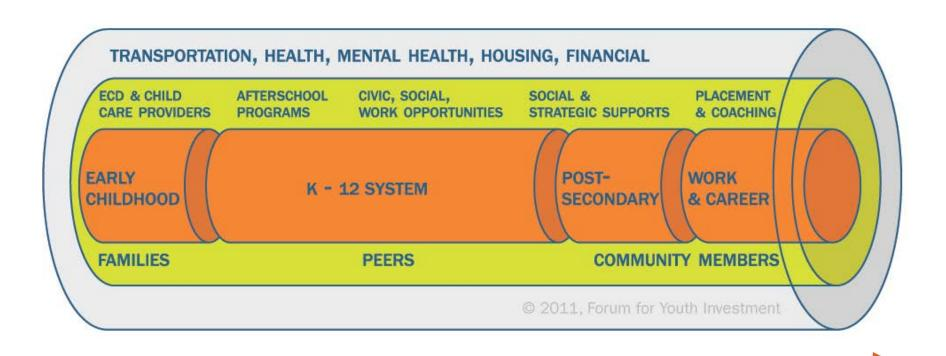
Even the Smallest Communities Have Too Many Initiatives



We know what it takes to support development

- The National Research Council reports that youth need:
 - Physical and Psychological Safety
 - Appropriate Structure
 - Supportive Relationships
 - Opportunities to Belong
 - Positive Social Norms
 - Support for Efficacy and Mattering
 - Opportunities for Skill-Building
 - Integration of Family, School and Community efforts

The Insulated Pipeline: Cradle to Career Investments

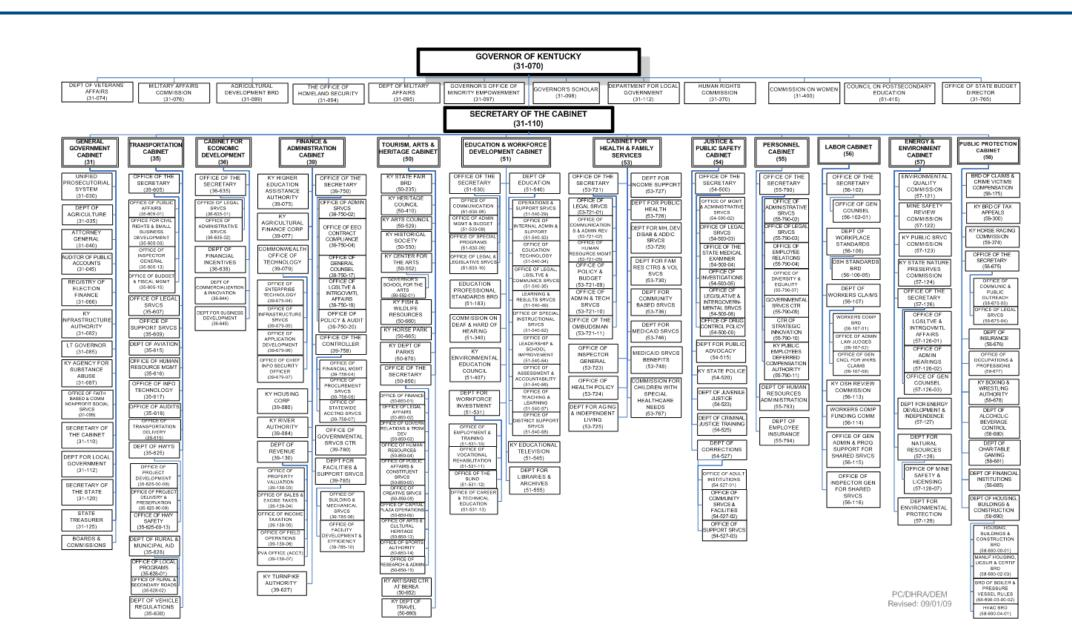


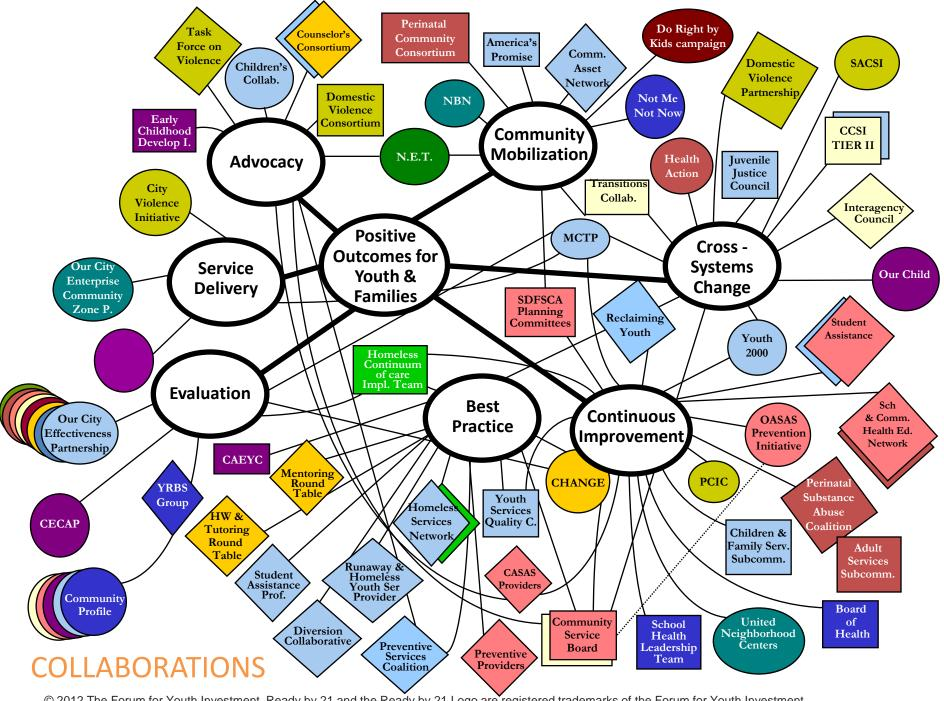
"Cradle to career" insulation (0-24)

LEADERS ACCOUNTABILITY

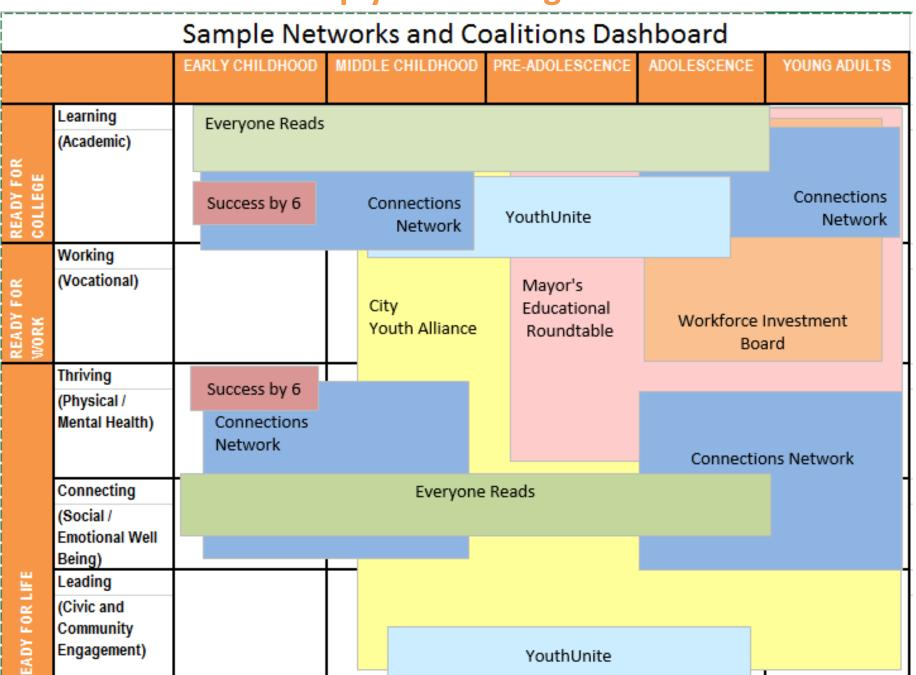


Fragmented government structures





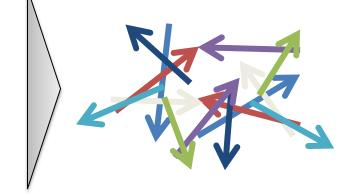
Map your moving trains



Traditional Approaches Are Not Solving Our Most Complex Social Problems

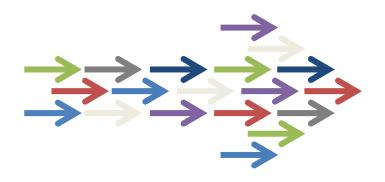
- Funders select individual grantees
- Organizations work separately and compete
- Corporate and government sectors are often disconnected from foundations and nonprofits
- Evaluation attempts to isolate a particular organization's impact
- Large scale change is assumed to depend on scaling organizations

Isolated Impact



Imagine a Different Approach – Multiple Players Working Together to Solve Complex Issues

Collective Impact



- Understand that social problems and their solutions – arise from interaction of many organizations within larger system
- Cross-sector alignment with government, nonprofit, philanthropic and corporate sectors as partners
- Organizations actively coordinating their action and sharing lessons learned
- All working toward the same goal and measuring the same things

Achieving Large-Scale Change through Collective Impact Involves Five Key Elements

Common Agenda

- Common understanding of the problem
- **Shared vision** for change

Shared Measurement

- Collecting data and measuring results
- Focus on **performance management**
- Shared accountability

Mutually Reinforcing
Activities

- Differentiated approaches
- Willingness to adapt individual activities
- Coordination through a joint plan of action

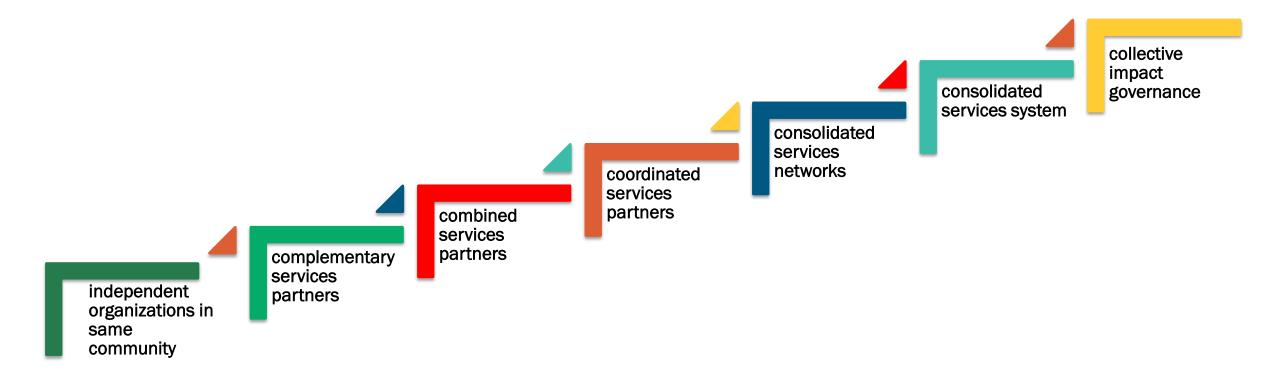
Continuous Communication

- Consistent and open communication
- Focus on building trust

Backbone Support

- Separate organization(s) with staff
- Resources and skills to convene and coordinate participating organizations

Program Performance to Collective Impact



Exercise

- Turn to your neighbor
- Take some time to review "From Program Performance to Collective Impact"
- Discuss where your organization is doing most of it's work currently
- Where would you like it to be?

POLICY LEVERS

Joint Committee for Children, Youth & Families

Coordinate state efforts, investigate harming factors to state's children, recommend new laws, regulations & budget priorities.

Children's Cabinet

Promote the state's vision for a stable, safe & healthy environment for children & their families, provide a regular forum for coordination & prepare a 3 year Children's plan.

Maryland's
Youth
Policy
Infrastructure



Youth Council

A statewide advisory group made up of youth to enable state leaders to create & refine policies with input from the population they are designed to serve.

Advisory Council for Children

Make recommendations for integrated children & family programs, coordinate with local government, LMBs & private groups.

Governor's Office for Children

Support the work of the Cabinet, promote policies for improving youth outcomes, partner with LMBs and administer funds per the Cabinet.



Local Management Boards (LMBs)

Strengthen decision making capacity at the local level, design and implement strategies at the local level and coordinate services.

Collective Impact Public Policy Recommendations



- 1. Use a Children's Cabinet or coordinating body to align funding.
- 2. Run pilots providing flexibility coupled with accountability for results.
- 3. Run waiver programs.
- 4. Reform auditing and accounting guidelines.
- 5. Provide funding for backbone functions.
- 6. Arm backbones with the data systems they need.
- 7. Fund research and evaluations about partnerships.
- 8. Explicitly allow new coordinating bodies, strategic plans and data systems to use and build upon existing ones.

Performance Partnership Pilots

- Permission to blend existing discretionary federal funds from: Education, Labor, Health and Human Services, Corporation for National and Community Service, Institute of Museum and Library Sciences, Justice, Housing and Urban Development (For FY2016) for disconnected youth in a more coherent, efficient and effective manner.
- Unprecedented freedom from certain federal statutory, regulatory, or administrative requirements coupled with outcome accountability.
- A **start-up grant** between \$400,000-\$700,000 dollars to improve your capacity to use the P3 flexibility effectively.
- First round 9 sites awarded, **second round application** coming any day now.

Resources

Outcomes:

Child Trends <u>Indicators Bank</u> and research brief on <u>Achieving Multiple Outcomes</u>

Evidence Based Practices:

Annie E Casey Foundation's Evidence2Success webinar series, tools and research brief

Leadership Accountability:

- The Collective Impact Forum and research brief on Emergence and Addressing Complexity
- The Forum's Big Picture Approach Consulting services and <u>upcoming Institute</u>

Policy:

The Forum and FSG's paper on <u>How Public Policy Can Support Collective Impact</u>



Are we asking the right questions?

Who have we engaged? (coalitions? providers? youth? the broader community?)

Where are our efforts focused? (specific geographies, age groups, issues?)

How well are we managing the community change process? Taking actions that:

- Align with our goals?
- Implement a powerful set of strategies?
- Address priority populations & communities?

Who supports our youth? (schools? CBOs? Families? faith community? Employers?)

Where are the supports located?

of communities

How well are these supports being provided?

- How accessible?
- How coordinated?
- How well-used?
- What is the quality of these supports?

Who are the youth in our community? (what descriptors? age? family status? special needs?)

Where do these young people and their families live, learn, work?

How well are the youth in our community doing:

- Academically & Vocationally?
- Emotionally & Physically?
- Socially & Civically?

for children and youth

