# OFFICE OF CHILDREN'S SERVICES

ADMINISTERING THE CHILDREN'S SERVICES ACT



The Children's Services Act (CSA, §2.2-2648 et seq) was enacted in 1993 to create a collaborative system of services and funding for atrisk youth and families.

The CSA establishes local multidisciplinary teams responsible to work with families to plan services according to each child's unique strengths and needs and to administer the community's CSA activities.

The Office of Children's Services (OCS) is the administrative entity responsible for ensuring effective and efficient implementation of the CSA across the Commonwealth.

Guiding principles for OCS include:

- Child and family directed care,
- Equitable access to quality services,
- Responsible and effective use of public funds,
- Support for effective, evidence-based practices, and
- Collaborative partnerships across state, local, public, and private stakeholders.

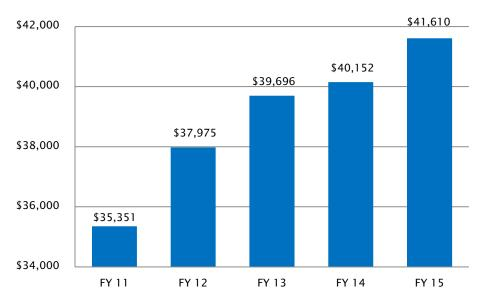


# SPECIAL EDUCATION SERVICES UNDER THE CSA

## Annual Report to the General Assembly, December 2015 In accordance with Appropriation Act, Item 279 (L)(2)

Children and youth with disabilities placed for purposes of special education in approved private school educational programs are included in the CSA target population and are eligible for funding (Code of Virginia §2.2–5211).

## Average Annual CSA Expenditure Per Child – Special Education Services



## Net CSA Expenditures by Placement Type - Special Education Services

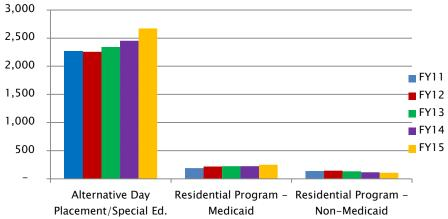
	2013	2014	2015
Private Day School	\$ 85,521,890	\$ 92,737,764	\$ 104,089,305
Residential Program - Medicaid	\$ 6,439,137	\$ 7,487,250	\$ 8,079,405
Residential Program - Non-Medicaid	\$ 9,263,610	<u>\$ 6,538,125</u>	\$ 7,794,281
	\$ 101,224,637	\$ 106,763,139	\$ 119,962,991

2012

2014

2015

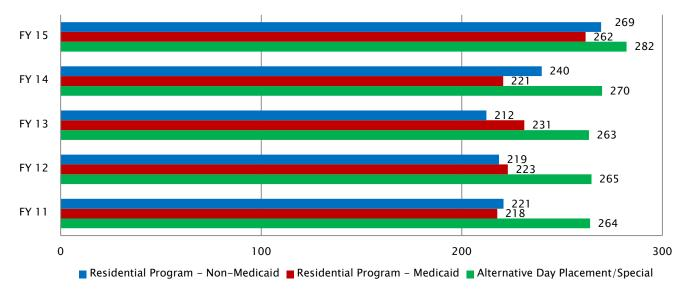
#### Number of Youth Served by Placement Type: Special Education Services



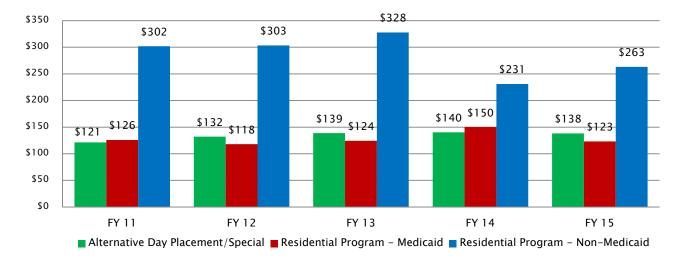
FY2015 unduplicated count of youth who received services in accordance with an Individualized Education Program (IEP) requiring private school placement = 2883.

# SPECIAL EDUCATION SERVICES FUNDED UNDER THE CHILDREN'S SERVICES ACT

Average Length of Stay (Number of Days) by Placement Type

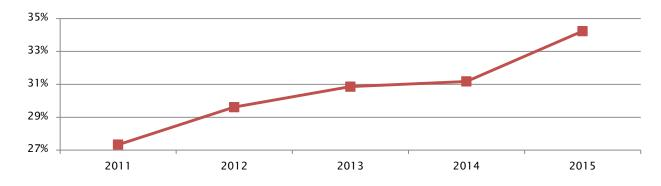


#### Average Cost Per Child Per Day by Placement Type



Note: Costs reflect CSA expenditures only, i.e., do not include Medicaid expenditures for treatment services.

## Percentage of Special Education Population Designated as Autistic (in the CSA Data Set)



CSA Annual Report on Special Education to the General Assembly (FY2015), page 2